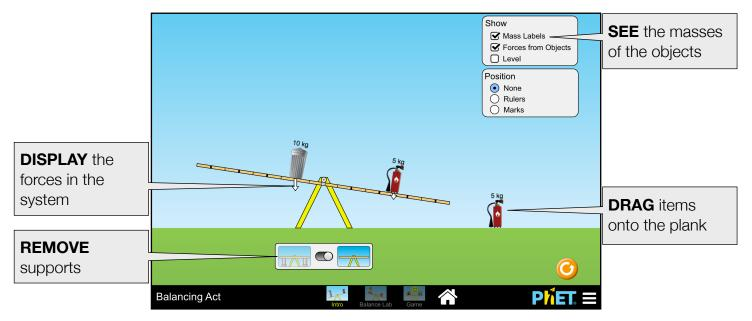


# Balancing Act

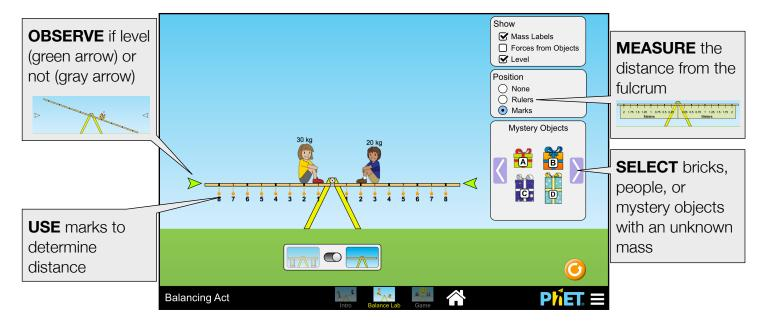
#### **Intro Screen**

Play with objects on a teeter totter to learn about balance.



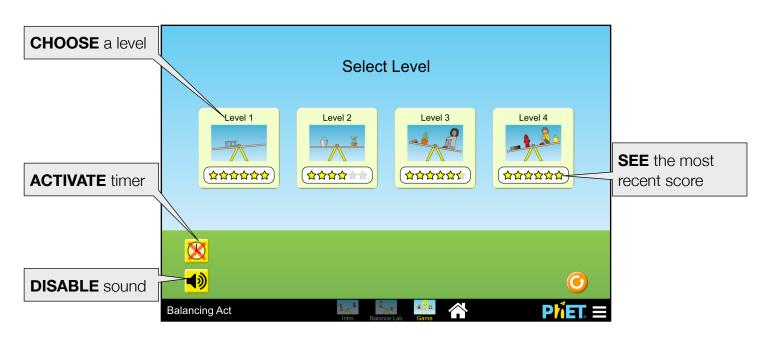
#### **Balance Lab Screen**

Explore how to balance the plank using various objects, and determine the masses of mystery objects.



### **Game Screen**

Solve puzzles about balancing — add an object to balance the plank, predict the direction the plank will move when the supports are removed, or determine the mass of an unknown object. As the level increases, the challenges become more difficult.



## **Insights into Student Use**

- Middle school students tend to put many objects on the board. The Intro Screen was added to help simplify the investigation. It may be helpful to have a discussion about how position of a heavy object can be used to balance a light one.
- The games are provided to help students build skills, some students toggle back to the first screen to test their ideas and this seems helpful.

# **Model Simplification**

- The pivot point is slightly vertically offset from the center of mass of the plank. This was done so that if the plank is in an unbalanced situation (left) and then the student makes the total torque zero (right), the plank will level. In a centered pivot situation, a zero torque would not cause motion.
- Object mass is considered to be centered and in the plank; the white line below the object shows the location.
- The Mystery Objects have varying mass which is not related to the size. We have refrained from publishing the masses, upon the request of teachers.
- The Force vectors are shown as initiating at the base of the objects instead of from center of mass to help beginning students build their own ideas easily.

## **Suggestions for Use**

**Challenge Prompts** 

- Balance two objects with unequal masses.
- Predict how adding an object (or repositioning an object) will affect the motion of the plank.
- Design an experiment to determine the mass of a mystery object.
- Create a general rule to describe how the plank will tilt.

See all published activities for Balancing Act here.

For more tips on using PhET sims with your students, see Tips for Using PhET.